

July 15, 2021

TO: Legal Counsel

News Media

Salinas Californian El Sol Monterey County Herald Monterey County Weekly KION-TV KSBW-TV/ABC Central Coast KSMS/Entravision-TV

The next regular meeting of the **TRANSFORMATION, STRATEGIC PLANNING, AND GOVERNANCE COMMITTEE - COMMITTEE OF THE WHOLE** of the Salinas Valley Memorial Healthcare System will be held <u>WEDNESDAY, JULY 21, 2021, AT</u> **12:00 P.M., IN THE DOWNING RESOURCE CENTER, ROOMS A, B & C AT SALINAS VALLEY MEMORIAL HOSPITAL, 450 E. ROMIE LANE, SALINAS, CALIFORNIA, OR BY PHONE OR VIDEO (Visit svmh.com/virtualboardmeeting for** <u>Access Information</u>).

<u>Please note:</u> Pursuant to Executive Order N-25-20 issued by the Governor of the State of California in response to concerns regarding COVID-19, Board Members of Salinas Valley Memorial Healthcare System, a local health care district, are permitted to participate in this duly noticed public meeting via teleconference and certain requirements of The Brown Act are suspended.

Pete Delgado President/Chief Executive Officer

Committee Members: Joel Hernandez Laguna – Chair; Richard Turner – Vice Chair; Pete Delgado, President/CEO; Augustine Lopez, Chief Financial Officer; Allen Radner, M.D., Chief Medical Officer; Rachel McCarthy Beck, M.D., Chief of Staff; Clement Miller, Chief Operating Officer; Lisa Paulo, Chief Nursing Officer; Adrienne Laurent, Chief Strategic Communications Officer; Nik Greenson, M.D., Medical Staff Member; Jim Gattis, Community Member; Jib Martens, Community Member; and Anne McCune, Community Member

#### TRANSFORMATION, STRATEGIC PLANNING AND GOVERNANCE COMMITTEE MEETING JULY 2021 - COMMITTEE OF THE WHOLE SALINAS VALLEY MEMORIAL HEALTHCARE SYSTEM

#### WEDNESDAY, JULY 21, 2021 12:00 P.M. – DOWNING RESOURCE CENTER, ROOMS A, B & C SALINAS VALLEY MEMORIAL HOSPITAL 450 E. ROMIE LANE, SALINAS, CALIFORNIA OR BY PHONE OR VIDEO (Visit svmh.com/virtualboardmeeting for Access Information)

<u>Please note:</u> Pursuant to Executive Order N-25-20 issued by the Governor of the State of California in response to concerns regarding COVID-19, Board Members of Salinas Valley Memorial Healthcare System, a local health care district, are permitted to participate in this duly noticed public meeting via teleconference and certain requirements of The Brown Act are suspended.

### AGENDA

- 1. Approval of Minutes from the Transformation, Strategic Planning and Governance Committee Meeting of April 28, 2021 (DELGADO)
  - Motion/Second
  - Action by Committee
- 2. Consider Recommendation for Board Approval of Appointment of Subject Matter Expert to Community Advocacy Committee (DELGADO/LAURENT)
  - ➢ Staff Report
  - Committee Questions to Staff
  - Motion/Second
  - Public Comment
  - Committee Discussion/Deliberation
  - Action by Committee/Roll Call Vote
- 3. Board Self-Assessment (DELGADO/LAURENT)
- 4. Financial and Statistical Review (LOPEZ)
- 5. Public Input

This opportunity is provided for members of the public to make a brief statement, not to exceed three (3) minutes, on issues or concerns within the jurisdiction of this District Board which are not otherwise covered under an item on this agenda.

- 6. <u>Closed Session</u> (See Attached Closed Session Sheet information)
- 7. Reconvene Open Session/Report on Closed Session
- 8. <u>Adjournment</u> The Transformation, Strategic Planning and Governance Committee meets quarterly. The next meeting is scheduled for **Wednesday**, October 27, 2021, at 12:00 p.m.

<u>Notes</u>: This Committee meeting may be attended by Board Members who do not sit on this Committee. In the event that a quorum of the entire Board is present, this Committee shall act as a Committee of the Whole. In either case, any item acted upon by the Committee or the Committee of the Whole will require consideration and action by the full Board of Directors as a prerequisite to its legal enactment. Requests for a disability related modification or accommodation, including auxiliary aids or services, in order to attend or participate in a meeting should be made to the Executive Assistant during regular business hours at 831-755-0741. Notification received 48 hours before the meeting will enable the District to make reasonable accommodations.

The Committee packet is available at the Committee Meeting, at <u>www.svmh.com</u>, and in the Human Resources Department of the District. All items appearing on the agenda are subject to action by the Committee. Staff and Committee recommendations are subject to change by the Board.

### TRANSFORMATION, STRATEGIC PLANNING, AND GOVERNANCE COMMITTEE MEETING OF THE BOARD OF DIRECTORS – COMMITTEE OF THE WHOLE

### AGENDA FOR CLOSED SESSION

Pursuant to California Government Code Section 54954.2 and 54954.5, the board agenda may describe closed session agenda items as provided below. No legislative body or elected official shall be in violation of Section 54954.2 or 54956 if the closed session items are described in substantial compliance with Section 54954.5 of the Government Code.

### **CLOSED SESSION AGENDA ITEMS**

[] <u>LICENSE/PERMIT DETERMINATION</u> (Government Code §54956.7)

Applicant(s): (Specify number of applicants)

### [] <u>CONFERENCE WITH REAL PROPERTY NEGOTIATORS</u> (Government Code §54956.8)

**Property:** (Specify street address, or if no street address, the parcel number or other unique reference, of the real property under negotiation):

Agency negotiator: (Specify names of negotiators attending the closed session):

Negotiating parties: (Specify name of party (not agent):\_\_\_\_\_ Under negotiation: (Specify whether instruction to negotiator will concern price, terms of payment, or both):\_\_\_\_\_

### [] <u>CONFERENCE WITH LEGAL COUNSEL-EXISTING LITIGATION</u> (Government Code §54956.9(d)(1))

Name of case: (Specify by reference to claimant's name, names of parties, case or claim numbers):

, or

**Case name unspecified:** (Specify whether disclosure would jeopardize service of process or existing settlement negotiations):

### [] <u>CONFERENCE WITH LEGAL COUNSEL-ANTICIPATED LITIGATION</u> (Government Code §54956.9)

Significant exposure to litigation pursuant to Section 54956.9(d)(2) or (3) (Number of potential cases):

Additional information required pursuant to Section 54956.9(e):\_\_\_\_\_

Initiation of litigation pursuant to Section 54956.9(d)(4) (Number of potential cases):

### [] <u>LIABILITY CLAIMS</u>

(Government Code §54956.95)

Claimant: (Specify name unless unspecified pursuant to Section 54961):

Agency claimed against: (Specify name):\_\_\_\_\_

### [] THREAT TO PUBLIC SERVICES OR FACILITIES (Government Code §54957)

Consultation with: (Specify name of law enforcement agency and title of officer):

### [] <u>PUBLIC EMPLOYEE APPOINTMENT</u>

(Government Code §54957)

Title: (Specify description of position to be filled):

### [] <u>PUBLIC EMPLOYMENT</u>

(Government Code §54957)

Title: (Specify description of position to be filled):

### [] **<u>PUBLIC EMPLOYEE PERFORMANCE EVALUATION</u>** (Government Code §54957)

Title: (Specify position title of employee being reviewed):

### [] <u>PUBLIC EMPLOYEE DISCIPLINE/DISMISSAL/RELEASE</u> (Government Code §54957)

(No additional information is required in connection with a closed session to consider discipline, dismissal, or release of a public employee. Discipline includes potential reduction of compensation.)

### [] <u>CONFERENCE WITH LABOR NEGOTIATOR</u>

(Government Code §54957.6)

Agency designated representative: (Specify name of designated representatives attending the closed session):

**Employee organization**: (Specify name of organization representing employee or employees in question): \_\_\_\_\_\_, or

**Unrepresented employee**: (Specify position title of unrepresented employee who is the subject of the negotiations):

### [ ] <u>CASE REVIEW/PLANNING</u>

(Government Code §54957.8)

(No additional information is required to consider case review or planning.)

### [X] <u>REPORT INVOLVING TRADE SECRET</u>

(Government Code §37606 & Health and Safety Code § 32106)

Estimated date of public disclosure: (Specify month and year): unknown

### [] <u>HEARINGS/REPORTS</u>

(Government Code §37624.3 & Health and Safety Code §§1461, 32155)

**Subject matter**: (Specify whether testimony/deliberation will concern staff privileges, report of medical audit committee, or report of quality assurance committee):

### [] CHARGE OR COMPLAINT INVOLVING INFORMATION PROTECTED BY FEDERAL LAW (Government Code §54956.86)

(No additional information is required to discuss a charge or complaint pursuant to Section 54956.86.)

### ADJOURN TO OPEN SESSION

### MINUTES OF THE APRIL 2021 TRANSFORMATION, STRATEGIC PLANNING, AND GOVERNANCE COMMITTEE MEETING COMMITTEE OF THE WHOLE SALINAS VALLEY MEMORIAL HEALTHCARE SYSTEM WEDNESDAY, APRIL 28, 2021 12:00 P.M. – CISLINI PLAZA BOARD ROOM SALINAS VALLEY MEMORIAL HOSPITAL OR BY PHONE OR VIDEO (Visit symh.com/virtualboardmeeting for Access Information)

Pursuant to Executive Order N-25-20 issued by the Governor of the State of California in response to concerns regarding COVID-19, Board Members of Salinas Valley Memorial Healthcare System, a local health care district, are permitted to participate in this duly noticed public meeting via teleconference and certain requirements of The Brown Act are suspended.

<u>Committee Members Present</u>: Richard Turner, Vice Chair; Pete Delgado, Alan Radner, MD, Adrienne Laurent, Jim Gattis in person; Joel Hernandez Laguna, Chair; Jib Martens, Augustine Lopez, Nicolas Greenson, MD, by teleconference.

Committee Members Absent: Clement Miller, Rachel McCarthy Beck, M.D., and Anne McCune.

<u>Other Board Members Present, Constituting Committee of the Whole</u>: Juan Cabrera by teleconference, constituting Committee of the Whole.

<u>Also Present</u>: Clint Hoffman, Jeff Wardwell, Emma Gould, Karen Schroeder, Derek Ames in person, Rolf Norman, Allen Miller, Evan King, and Bhavika Anand by teleconference.

A quorum was present and the meeting was called to order at 12:03 p.m. by Joel Hernandez Laguna, Committee Chair.

### APPROVAL OF MINUTES FROM THE TRANSFORMATION, STRATEGIC PLANNING, AND GOVERNANCE COMMITTEE MEETING OF JANUARY 26, 2021

Pete Delgado, President/Chief Executive Officer, recommended approval of the minutes of the Transformation, Strategic Planning, and Governance Committee Meeting of January 26, 2021. This information was included in the Committee packet.

No Public Input.

<u>MOTION</u>: The Transformation, Strategic Planning, and Governance Committee approves the minutes of the Transformation, Strategic Planning, and Governance Committee Meeting of January 26, 2021, as presented. Moved/Seconded/Roll Call Vote: Ayes: Hernandez Laguna, Turner, Delgado, Radner, Lopez, Laurent, Gattis, Martens, Greenson; Noes: None; Abstentions: None; Absent: Miller, McCune, McCarthy Beck; Motion Carried.

### FINANCIAL AND STATISTICAL REVIEW

Augustine Lopez, Chief Financial Officer, provided a financial and statistical performance review for the month ending March 31, 2020. This information was included in the Committee packet.

Key highlights of the financial summary for March were: (1) consolidated income from operations was \$3.9 million with an operating margin of 7.1%, including \$0.4 million total normalizing items (net); (2) SVMH gross revenues were favorable to budget; (3) SVMH payor mix was unfavorable to budget; (4) average daily census was higher than expected; (5) total admissions were above budget; (6) outpatient volumes were higher than expected; (7) inpatient and outpatient surgeries were above budget; (8) ER outpatient visits were below budget; and (9) the Medicare average length of stay case mix index adjusted was unfavorable to budget.

The case mix index for all discharges (with and without COVID) based on discharges for July 2020 thru March 2021 was also reviewed.

There was brief discussion among the Committee regarding the payor mix, outstanding level of quality patient care services provided to the community, work by management to continue to flex staff relative to patient volumes, subsidy funds, and COVID admissions.

Allen Radner, MD, excused himself from the meeting at approximately 12:35 p.m.

### PUBLIC INPUT

None.

### **CLOSED SESSION**

Joel Hernandez Laguna announced that the item to be discussed in Closed Session is Report Involving Trade Secret – strategic planning/proposed new programs and services. The meeting was recessed into Closed Session under the Closed Session protocol at 12:20 p.m.

### **RECONVENE OPEN SESSION/REPORT ON CLOSED SESSION**

The Committee reconvened Open Session at 1:27 p.m. Joel Hernandez Laguna announced that in Closed Session, the Committee discussed Report Involving Trade Secret – strategic planning/proposed new programs and services. No action was taken in the Closed Session.

### **ADJOURNMENT**

There being no other business, the meeting was adjourned at 1:28 p.m. The Transformation, Strategic Planning, and Governance Committee meets quarterly. The next meeting is scheduled for Wednesday, July 21, 2021, at 12:00 p.m.

Joel Hernandez Laguna, Chair Transformation, Strategic Planning, and Governance Committee



### Board Paper: Transformation, Strategic Planning, and Governance Committee

Agenda Item:	Recommend Board Approval of Appointment of Subject Matter Expert to Community
	Advocacy Committee
Executive Sponsor:	Adrienne Laurent
Date:	July 8, 2021

#### **Executive Summary**

Salinas Valley Memorial Healthcare System's governance structure includes a five-member board of directors, and a sub-committee structure with up to three voting members per committee who are subject matter experts. The Community Advocacy Committee currently has no subject matter experts serving as members of this committee.

The Community Advocacy Committee has recently become aware of the availability and willingness of Julie Edgcomb, M.A., to consider a position as a subject matter expert on the Salinas Valley Memorial Healthcare System Community Advocacy Committee. Ms. Edgcomb is a highly-respected healthcare professional with a long history of service to our community, most recently as Ambulatory Services Administrator for Natividad Medical Center and Clinic Services Bureau Chief for the Monterey County Health Department. Please see attachment for a full description of Ms. Edgcomb's background.

### Background/Situation/Rationale

The SVMHS committee structure is greatly enhanced by the expertise of subject matter experts, who can bring their experience to the issues under consideration by the SVMHS board directors. The Central Coast community is rich with skilled professionals whose varied backgrounds can provide important input to Board members as they oversee the course to the future. By increasing the depth and breadth of board committee knowledge and skills, the Salinas Valley Memorial Healthcare System Board of Directors is able to access a valuable resource in their decision-making process.

#### Timeline/Review Process to Date:

June, 2014: SVMHS Board of Directors adopts committee structure to include subject matter experts. April, 2020: Subject matter expert Jeff Wardwell resigns to assume a position with SVMH Foundation. March, 2021: Recruitment of Julie Edgcomb, MA commences.

May, 2021: Community Advocacy Committee unanimously approves recommending to the Transformation, Strategic Planning, and Governance Committee the appointment of Julie Edgcomb as subject matter expert to the Community Advocacy Committee.

### Meeting our Mission, Vision, Goals Strategic Plan Alignment:

It is the mission of Salinas Valley Memorial Healthcare System to provide quality care for our patients and improve the health of our community. Accessing the experience and expertise of subject matter experts will enhance our ability to meet that mission.

### Pillar/Goal Alignment:

⊠ Service □ People □Quality □ Finance □ Growth ⊠ Community

Financial/Quality/Safety/Regulatory Implications None.

### Recommendation

Approval of appointment of Julie Edgcomb, M.A. as subject matter expert to SVMHS Community Advocacy Committee

### Attachments

Resume, Julie Edgcomb, M.A.

### **Employment Experience**

2016 - 2019:	Ambulatory Services Administrator, Natividad Medical Center and
2009 - 2019:	Clinic Services Bureau Chief, Monterey County Health Department
2004 -2009: (	Dutpatient Services Director, Monterey County Health Department,
2003 - 2004:	Account Manager, Per-Se Technologies, Atlanta, Georgia
2003:	Consultant: Community Health Project Management Services.
	Projects:
	Mee Memorial Hospital: Health Literacy; Physician Credentialing
	Central Coast Center for Independent Living: Traumatic Brain Injury
	Central Coast Alliance for Health: Health Literacy, Community Housing,
	Health Plan Member Outreach, South Monterey County Liaison
	Pediatric & Medical Associates of the Pacific Coast, Inc.: Pediatric
	Obesity Planning
<i>2003 – 2019:</i>	Adjunct Faculty Member teaching Psychology
	Hartnell College. Salinas, CA
2000-2002:	Director, Member & Provider Services,
	Central Coast Alliance for Health, Santa Cruz, CA
1996- 2000:	Provider Relations Manager,
	Central Coast Alliance for Health, Santa Cruz, CA
1995:	Lecturer; Rehabilitation Counseling Class, Master's Program.
	San Jose State University, San Jose, CA
1993-1996:	Director of Contract Compliance and Corporate Communication,
	Work Recovery, Inc., Tucson, AZ (corporate office).
1991-1993:	Director of Operations,
	Work Simulation Centers, Inc., Los Angeles, CA (corporate office)
	This corporation was sold to Work Recovery, Inc. in 1993.
1984-1991:	President, Vocational Services International, Inc., Salinas, CA.
	(I sold this corporation to form Work Simulation Centers, Inc. with 2 partners).
1982-1984:	Director of Vocational Evaluation,
	Goodwill Industries of Santa Cruz, Monterey, and San Luis Obispo Counties, Inc.
1978-1982:	Vocational Diagnostic Technician,
	Salinas Union High School District, Salinas, CA.
1973-1978:	Probation Counselor,
	Monterey County Probation Department, Salinas, CA.

### **Education**

Master of Arts, Education, Chapman University, Orange, CA, 1984. Bachelor of Arts, Psychology, University of California at Santa Cruz, 1977. Associate of Arts, General Education, Hartnell College, Salinas, CA, 1974.

### Language Proficiency:

English:Speak, read and write.Spanish:Speak, read and write.French:Speak, read and write.

### Government and Board Appointments and Service Club Membership

- Santa Cruz-Monterey-Merced Managed Medical Care Commission, Appointed by the Monterey County Board of Supervisors, 2003 present;
- Health Projects Center Board Member, 2007 present
- Sun Street Centers Board Member, 2020 present
- Salinas Senior Center Board Member, 2020 present
- Blue Zones Monterey County, Engagement Committee, 2019 present
- Rotary Club of Salinas, current member
- Monterey County Parks Foundation, Board Member, 2008 2019
- Central Coast Center for Independent Living Board Member, 2006 2012
- CHISPA (Community Housing Improvement System & Planning) Board, 2002 2006; Board President 2005 2006.
- South (Monterey) County Regional Health Partners, Executive Board and Founding Member, 1999-2003
- Santa Cruz County Head Start Health Advisory Board, 2001 2002
- Health Care Advocacy Project Board, 1999 2003
- Monterey County Private Industry Council, Appointed by the Monterey County Board of Supervisors: Planning Committee Chair 1987-1989: Council President 1993-1999.
- Vocational Rehabilitation Advisory Committee. Administrative Director Appointment, State Department of Industrial Relations, Workers' Compensation Division, 1994-1997.
- California Department of Social Services, GAIN Assessment Review Consultant, 1989

### BOARD SELF-ASSESSMENT

(VERBAL)

(DELGADO/LAURENT)

# **Financial Performance** Review

# **June 2021**

### **Augustine Lopez Chief Financial Officer**



## **Consolidated Financial Summary For the Month of June 2021**

### Profit/Loss Statement

\$ in Millions			Fc	or the Month	of	June 2021	
						Variance fa	av (unfav)
		Actual		Budget		\$VAR	%VAR
Operating Revenue	\$	63.5	\$	52.8	\$	10.7	20.3%
Operating Expense	\$	52.2	\$	50.9	\$	(1.3)	-2.6%
Income from Operations*	\$	11.3	\$	1.9	\$	9.4	<b>494.7%</b>
Operating Margin %		17.9%		3.5%		14.4%	411.43%
Non Operating Income**	\$	(0.2)	\$	0.8	\$	(1.0)	-125.0%
Net Income	\$	11.1	\$	2.7	\$	8.4	311.1%
Net Income Margin %		17.6%		5.1%		12.5%	245.1%
	-						

### \* Income from Operations includes:

- **\$0.7M** AB113 Intergovernmental Transfer (FY 17)
- **\$0.4M** AB113 Intergovernmental Transfer (FY 21)
- **\$0.9M** PRIME Payment (net) in excess of budget (FY 20)
- **\$1.6M** AB915 M-Cal OP Supplemental (FY 20)
- **\$3.4M** Prior period Year End Adjustments (Pension, A/R, AB 915, Old Master Facility Plan)

**<u>\$7.0M</u>** Total Normalizing Items, Net

\*\*Unfavorable variance in non-operating income is predominantly due to lower than expected returns on investments in subsidiaries



## Consolidated Financial Summary For the Month of June 2021 - Normalized Profit/Loss Statement

\$ in Millions	For the Month of June 2021											
					Varian	ce fav (unfav)						
	Actual		Budget		\$VAR	%VAR						
Operating Revenue	\$ 54.1	\$	52.8	\$	1.3	2.5%						
Operating Expense	\$ 49.8	\$	50.9	\$	1.1	2.2%						
Income from Operations	\$ 4.3	\$	1.9	\$	2.4	<b>126.3%</b>						
Operating Margin %	8.0%		3.5%		4.5%	128.6%						
Non Operating Income	\$ (0.2)	\$	0.8	\$	(1.0)	-125.0%						
Net Income	\$ 4.1	\$	2.7	\$	1.4	51.9%						
Net Income Margin %	7.7%		5.1%		2.6%	51.0%						

### **Favorable results predominantly due to:**

- Much stronger than expected outpatient volumes in several programs
- Outpatient surgeries were (17%) 42 cases above budget
- ER outpatient visits were 455 visits (14%) above budget
- Exceptionally well managed length of stay in all payors
- Cost Saving Initiatives: material improvement in labor productivity was achieved



## **Consolidated Financial Summary Year-to-Date June 2021**

### Profit/Loss Statement

\$ in Millions	FY 2021 YTD June											
						Variance fa	v (unfav)					
		Actual		Budget		\$VAR	%VAR					
Operating Revenue*	\$	667.1	\$	595.1	\$	72.0	12.1%					
Operating Expense	\$	613.8	\$	591.3	\$	(22.5)	-3.8%					
Income from Operations	\$	53.3	\$	3.8	\$	49.5	<b>1302.6%</b>					
Operating Margin %		8.0%		0.6%		7.4%	1233.3%					
Non Operating Income**	\$	14.2	\$	9.2	\$	5.0	54.3%					
Net Income	\$	67.5	\$	13.0	\$	54.5	419.2%					
Net Income Margin %		10.1%		2.2%		7.9%	359.1%					
		-		·								

### \* Income from Operations includes:

- **\$7.5M** AB113 Intergovernmental Transfer Payments (fiscal years ended 2014 through 2021)
- **\$5.8M** Hospital Quality Assurance Fee, net (18 months ended 12/31/2020)
- **\$1.6M** AB915 M-Cal OP Supplemental (FY 20)
- **\$0.7M** Other
- <\$6.2M> Prior Year Adjustments (AB 915, Old Master Facility Plan CIP)
- <u>\$9.4M</u> Total Normalizing Items, Net

### Favorable performance results due to:

Higher than expected inpatient and outpatient volumes

\*\*Favorable variance in non-operating income is predominantly due to higher than expected returns on investments in subsidiaries (including realized gain on sale of Salinas Valley Assisted Living)



## Consolidated Financial Summary Year-to-Date June 2021 - Normalized Profit/Loss Statement

\$ in Millions	FY 2021 YTD June										
						Varian	ce fav (unfav)				
		Actual		Budget		\$VAR	%VAR				
Operating Revenue	\$	651.7	\$	595.1	\$	56.6	9.5%				
Operating Expense	\$	607.8	\$	591.3	\$	(16.5)	-2.8%				
Income from Operations	\$	43.9	\$	3.8	\$	40.1	1055.3%				
Operating Margin %		6.8%		0.6%		6.2%	1033.3%				
Non Operating Income	\$	14.2	\$	9.2	\$	5.0	54.3%				
Net Income	\$	58.1	\$	13.0	\$	45.1	346.9%				
Net Income Margin %		8.9%		2.2%		6.7%	304.5%				



## SVMH Financial Highlights June 2021

### Gross Revenues were <u>favorable</u>

- Gross Revenues were 11% <u>favorable</u> to budget
- IP gross revenues were 2% <u>favorable</u> to budget
  - ED gross revenues were 7% <u>favorable</u> to budget
  - **OP gross revenues** were **26% favorable** to budget in the following areas:
    - Infusion Therapy
    - Other OP Pharmacy
    - Cardiology
    - Surgery
    - Radiology
    - Other OP Services

- Commercial: 6% <u>above</u> budget
- Medicaid: 5% <u>above</u> budget
- Medicare: 21% <u>above</u> budget

Payor Mix *unfavorable* to budget Total Normalized Net Patient Revenues were \$45.9M, which was <u>favorable</u> to budget by \$1.5M or 3.3%

🔁 Salinas Valley Memorial Healthcare System

## Financial Summary – June 2021

### 1) Strong Outpatient business:

- Stronger than expected patient volumes in Infusion Therapy, Cardiology, Radiology, Surgery and Other Outpatient Services
- 2) Outpatient Surgeries were 17% (42 cases) above budget at 290
- 3) ER Outpatient visits were above budget by 14% (455 visits);
  - Compared to July, visits decreased from 4,456 to 3,593 (a 19% decline)
- 4) Total Acute ALOS was 10% favorable at 3.7 vs 4.1 days budgeted

5) Medicare ALOS CMI adjusted was 18% favorable at 2.1 days with a Case Mix Index of 2.0

- 6) Lower than expected Inpatient business:
- Average daily census was at 108, 9% below budget of 119
- 7) Total admissions were 1 admit below budget
- ER admissions were 7% below budget (44 admits)
- ER admissions (including OB ED) were 82% of total acute admissions
- 8) Inpatient Surgeries were 7% (11 cases) below budget at 153
- 9) Deliveries were 7% (10 deliveries) below budget at 142
- 10) OP Observation cases were 13% (20 cases) above budget at 179



### CMI – All Discharges (with & without COVID) Based on Discharges July 2020 thru June 2021

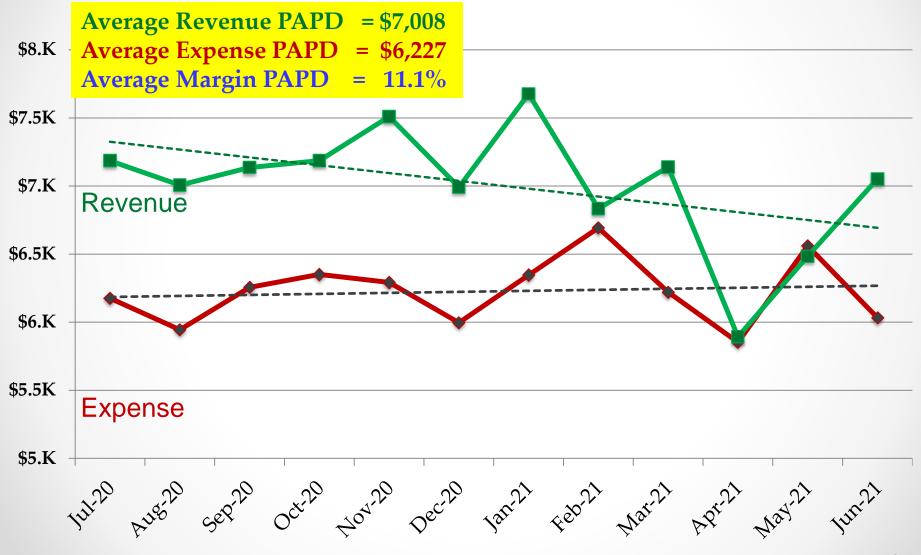
All Payors		All Discharg	ges		CO	VID Discharg	jes Only	/	Discharges Excluding COVID				
Month	All Payor	Discharges	ADC	ALOS	All Payor	Discharges	ADC	ALOS	All Payor	Discharges	ADC	ALOS	
	CMI				CMI				CMI				
7/31/2020	1.58	906	118	4.0	2.08	108	17	4.8	1.51	798	101	3.9	
8/31/2020	1.68	859	117	4.2	2.32	89	18	6.4	1.60	770	99	4.0	
9/30/2020	1.71	818	112	4.1	2.27	58	15	7.7	1.66	760	98	3.8	
10/31/2020	1.64	864	115	4.1	2.39	55	13	7.5	1.59	809	102	3.9	
11/30/2020	1.76	784	110	4.2	2.32	93	18	5.7	1.68	691	92	4.0	
12/31/2020	1.76	852	121	4.4	2.15	222	45	6.2	1.62	630	77	3.8	
1/31/2021	1.81	890	139	4.8	2.33	289	65	7.0	1.56	601	74	3.8	
2/28/2021	1.78	767	119	4.4	2.36	89	27	8.4	1.70	678	92	3.8	
3/31/2021	1.74	875	116	4.1	3.11	27	11	12.8	1.69	848	105	3.8	
4/30/2021	1.59	824	104	3.8	1.92	9	1	3.7	1.59	815	103	3.8	
5/31/2021	1.70	816	100	3.8	2.19	7	1	5.1	1.69	809	99	3.8	
6/30/2021	1.64	828	100	3.6	2.04	10	2	5.9	1.63	818	98	3.6	
Total	1.70	) 10,083	114	4.1	2.29	1,056	20	6.7	1.63	9,027	95	3.8	

Medicare	Me	edicare Disch	narges		Medicare	e COVID Disc	Only	Medicare Discharges Excluding					
Month	Medicare	Discharges	ADC	ALOS	Medicare	Discharges	ADC	ALOS	Medicare	Discharges	ADC	ALOS	
	CMI				CMI				CMI				
7/31/2020	1.70	335	44	4.1	1.82	32	5	5.0	1.69	303	39	4.0	
8/31/2020	1.83	317	52	5.1	2.41	27	7	8.1	1.78	290	45	4.8	
9/30/2020	1.90	285	45	4.8	2.11	16	4	7.9	1.89	269	41	4.6	
10/31/2020	1.79	333	47	4.4	2.45	19	4	7.1	1.75	314	43	4.2	
11/30/2020	1.88	302	47	4.7	2.29	30	8	7.9	1.83	272	39	4.3	
12/31/2020	1.96	324	52	5.0	1.97	95	16	5.3	1.96	229	36	4.8	
1/31/2021	1.97	360	65	5.6	2.31	133	30	6.9	1.77	227	35	4.8	
2/28/2021	1.98	276	50	5.0	2.42	40	12	8.7	1.91	236	37	4.4	
3/31/2021	1.84	338	50	4.6	4.62	7	5	22.9	1.78	331	45	4.2	
4/30/2021	1.71	324	44	4.1	1.86	2	0	6.5	1.71	322	44	4.1	
5/31/2021	1.96	326	46	4.3	3.95	2	1	9.0	1.95	324	45	4.3	
6/30/2021	1.97	315	43	4.1		0	0		1.97	315	43	4.1	
Total	1.87	3,835	49	4.6	2.56	403	8	7.0	1.83	3,432	41	4.4	

Description Salinas Valley Memorial Healthcare System

## SVMH Revenues & Expenses Per Adjusted Patient Day (Normalized by month)

**Rolling 12 Months: July 20 to June 21** 

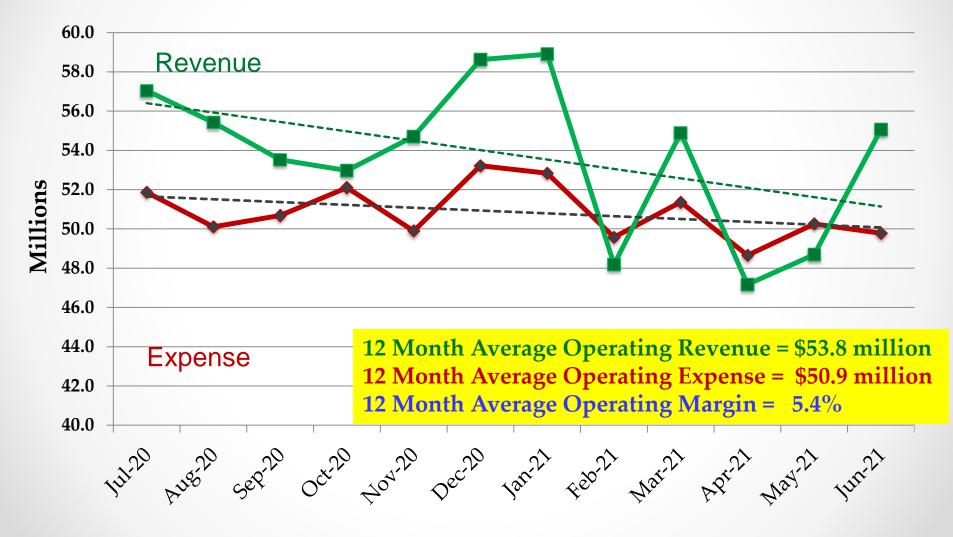


Salinas Valley Memorial Healthcare System

•8 Page 21 of 41

## SVMHS Operating Revenues & Expenses (Normalized by month)

**Rolling 12 Months: July 20 to June 21** 



## **SVMHS** Key Financial Indicators

						-	
June cash collections were	YTD	SVMHS		S&P A+ Rated		YTD	
Statistic \$50.2M	Jun-21	Target	+/-	Hospitals	+/-	Jun-20	+/-
Operating Margin*	6.8%	9.0%		4.0%		12.4%	
Total Margin*	8.9%	10.8%		6.6%		14.8%	
EBITDA Margin**	11.0%	13.4%		13.6%		15.9%	
Days of Cash*	373	305		249		352	
Days of Accounts Payable*	47	45		-		53	
Days of Net Accounts Receivable***	• 45	45		49		50	
Supply Expense as % NPR	12.6%	15.0%		-		11.9%	
SWB Expense as % NPR	52.5%	53.0%		53.7%		50.0%	
Operating Expense per APD*	6,241	4,992		-		5,484	

\*These metrics have been adjusted for normalizing items

\*\*Metric based on Operating Income (consistent with industry standard)

\*\*\*Metric based on 90 days average net revenue (consistent with industry standard)

Days of Cash and Accounts Payable metrics have been adjusted to *exclude* accelerated insurance payments (COVID-19 assistance) • 10

Page 23 of 41

Salinas Valley Memorial Healthcare System

# QUESTIONS / COMMENTS



### SALINAS VALLEY MEMORIAL HOSPITAL SUMMARY INCOME STATEMENT June 30, 2021

		Month of June, Twelve month			ed June 30,
	_	current year	prior year	current year	prior year
Operating revenue:					
Net patient revenue	\$	54,346,443 \$	48,585,682	\$ 572,005,259 \$	566,355,541
Other operating revenue		1,660,083	645,043	14,604,068	14,656,370
Total operating revenue		56,006,526	49,230,725	586,609,327	581,011,911
Total operating expenses		41,638,956	36,650,380	490,856,433	461,636,279
Total non-operating income	_	(2,905,703)	690,377	(30,618,754)	(7,254,253)
Operating and non-operating income	\$_	11,461,867_\$	13,270,721	\$65,134,140\$	112,121,379

### SALINAS VALLEY MEMORIAL HOSPITAL BALANCE SHEETS June 30, 2021

	-	Current year	 Prior year
ASSETS:			
Current assets Assets whose use is limited or restricted by board Capital assets Other assets Deferred pension outflows	\$	425,957,332 143,257,278 244,922,431 187,105,312 49,623,720	\$ 386,476,087 130,408,692 266,594,539 186,905,448 83,379,890
	\$_	1,050,866,073	\$ 1,053,764,656
LIABILITIES AND EQUITY:			
Current liabilities Long term liabilities Net assets	-	141,767,568 14,781,121 83,376,347 810,941,037	 166,836,591 14,780,831 126,340,336 745,806,898
	\$_	1,050,866,073	\$ 1,053,764,656

#### SALINAS VALLEY MEMORIAL HOSPITAL SCHEDULES OF NET PATIENT REVENUE June 30, 2021

		Month of Ju	ne,		Twelve months e	end	led June 30,
	-	current year	prior year		current year	_	prior year
Patient days:							
By payer:							
Medicare		1,585	1,435		20,286		21,257
Medi-Cal		914	1,018		12,355		12,825
Commercial insurance		695	827		8,727		9,618
Other patient		41	109		1,391		1,285
Total patient days	-	3,235	3,389	• •	42,759	-	44,985
rotal patient days	=	3,235	3,309	: :	42,759	=	44,900
Gross revenue:							
Medicare	\$	96,958,943 \$	78 370 371	\$	1,026,341,868	¢	984,365,580
Medi-Cal	φ	96,958,943 \$ 54,050,431	51,433,550	φ	637,501,652	φ	623,119,840
Commercial insurance							
		50,490,984	46,843,398		568,462,088		561,788,308
Other patient	-	6,160,119	8,569,002	• •	98,523,566	-	94,118,105
Gross revenue	-	207,660,477	185,216,322		2,330,829,174	_	2,263,391,834
Deductions from revenue:							
Administrative adjustment		131,169	452,500		3,502,174		4,500,668
Charity care		1,193,690	413,789		12,808,167		10,484,590
Contractual adjustments:							
Medicare outpatient		30,778,098	25,276,652		306,057,790		297,142,477
Medicare inpatient		42,557,050	30,754,833		454,865,294		446,842,225
Medi-Cal traditional outpatient		2,989,944	2,429,345		26,518,159		32,499,887
Medi-Cal traditional inpatient		2,969,748	7,738,011		76,857,735		76,144,573
Medi-Cal managed care outpatient		22,017,776	18,352,771		225,050,608		230,379,747
Medi-Cal managed care inpatient		17,889,988	17,203,079		219,174,385		202,122,987
Commercial insurance outpatient			17,123,111		193,298,540		175,375,270
•		17,821,126					
Commercial insurance inpatient		12,781,064	11,981,821		189,338,065		170,734,918
Uncollectible accounts expense		4,080,441	3,659,023		43,303,645		40,502,360
Other payors	-	(1,896,060)	1,245,707		8,049,353	-	10,306,590
Deductions from revenue	-	153,314,034	136,630,640		1,758,823,915	_	1,697,036,293
Net patient revenue	\$_	54,346,443 \$	48,585,682	\$	572,005,259	\$	566,355,541
	=					-	
Gross billed charges by patient type:	¢		04 000 770	•	4 007 400 50 4	¢	4 000 450
Inpatient	\$	103,538,117 \$		\$	1,267,196,564	\$	
Outpatient		77,188,082	69,489,725		802,354,256		764,974,151
Emergency room	-	26,934,280	20,816,818		261,278,353	-	289,958,933
Total	\$	207,660,479 \$	185,216,322	\$	2,330,829,173	\$	2,263,391,834
	-						

#### SALINAS VALLEY MEMORIAL HOSPITAL STATEMENTS OF REVENUE AND EXPENSES June 30, 2021

		Month of Jur	ıe,	Twelve months ended June 30,		
		current year	prior year	current year	prior year	
Operating revenue:						
Net patient revenue	\$	54,346,443 \$	48,585,682 \$	572,005,259 \$	566,355,541	
Other operating revenue	ψ	1,660,083	40,505,002 ¢ 645,043	14,604,068	14,656,370	
Total operating revenue	•	56,006,526	49,230,725	586,609,327	581,011,911	
	-	, <u> </u>			<u>, , ,     </u> .	
Operating expenses:						
Salaries and wages		14,905,415	15,074,646	187,979,910	175,692,111	
Compensated absences		2,770,858	2,670,666	32,114,313	30,598,525	
Employee benefits		3,633,410	4,879,472	82,903,545	82,954,002	
Supplies, food, and linen		5,507,039	4,351,170	72,939,727	67,052,147	
Purchased department functions		3,160,948	3,204,224	38,823,877	37,001,463	
Medical fees		1,355,057	1,959,116	16,411,802	21,124,825	
Other fees		7,057,348	1,234,422	23,292,341	12,876,335	
Depreciation		1,819,768	1,765,614	21,553,620	20,535,967	
All other expense		1,429,113	1,511,050	14,837,298	13,800,904	
Total operating expenses		41,638,956	36,650,380	490,856,433	461,636,279	
Income from operations	-	14,367,570	12,580,345	95,752,894	119,375,632	
Non-operating income:						
Donations		(461,834)	492,492	2,168,234	13,278,902	
Property taxes		1,345,713	915,796	5,012,380	4,582,462	
Investment income		(2,113,889)	(1,224,548)	1,008,484	3,896,981	
Taxes and licenses		0	0	0	(29,074)	
Income from subsidiaries		(1,675,693)	506,637	(38,807,852)	(28,983,524)	
Total non-operating income		(2,905,703)	690,377	(30,618,754)	(7,254,253)	
Operating and non-operating income		11,461,867	13,270,721	65,134,140	112,121,379	
Net assets to begin	-	799,479,170	732,536,177	745,806,897	633,685,518	
Net assets to end	\$	810,941,037 \$	745,806,898 \$	810,941,037 \$	745,806,898	
Net income excluding non-recurring items Non-recurring income (expense) from cost	\$	7,807,152 \$	11,223,277 \$	48,630,807 \$	103,242,129	
report settlements and re-openings and other non-recurring items	-	3,654,715	2,047,444	16,503,333	8,879,250	
Operating and non-operating income	\$	11,461,867_\$	13,270,721 \$	65,134,140 \$	112,121,379	

#### SALINAS VALLEY MEMORIAL HOSPITAL SCHEDULES OF INVESTMENT INCOME June 30, 2021

		Month of lun	_	Twelve months ended June 30,			
	-	Month of Jun current year	prior year	current year	prior year		
	_		<u> </u>		<b>P</b>		
Detail of other operating income:							
Dietary revenue	\$	128,027 \$	117,994 \$	1,606,186 \$	1,772,036		
Discounts and scrap sale		2,553	148,629	1,008,907	1,647,870		
Sale of products and services		75,040	5,589	408,243	191,943		
Clinical trial fees		760	3,174	110,186	3,174		
Stimulus Funds		0	0	0	0		
Rental income		127,771	92,604	1,951,216	1,835,326		
Other	_	1,325,932	277,053	9,519,330	9,206,021		
Total	\$_	1,660,083 \$	645,043_\$	14,604,068 \$	14,656,370		
Detail of investment income:							
Bank and payor interest	\$	108,124 \$	217,441 \$	1,356,658 \$	3,017,684		
Income from investments	Ψ	(2,201,203)	(1,437,361)	(3,263,480)	877,268		
Gain or loss on property and equipment	_	(20,810)	(4,628)	2,915,307	2,029		
Total	\$	(2,113,889) \$	(1,224,548) \$	1,008,484 \$	3,896,981		
	. =			````			
Detail of income from subsidiaries:							
Salinas Valley Medical Center:							
Pulmonary Medicine Center	\$	(128,966) \$	1,490,977 \$	(2,219,778) \$	(1,310,243)		
Neurological Clinic		(7,208)	(30,826)	(925,516)	(725,880)		
Palliative Care Clinic		(80,974)	(21,997)	(924,013)	(603,916)		
Surgery Clinic		(158,110)	(31,094)	(1,927,081)	(1,304,609)		
Infectious Disease Clinic		(42,917)	(19,784)	(341,653)	(289,734)		
Endocrinology Clinic		(124,731)	54,658	(2,062,837)	(1,534,378)		
Early Discharge Clinic		0	0	(_,00_,001)	0		
Cardiology Clinic		(586,677)	(272,626)	(5,654,070)	(5,142,957)		
OB/GYN Clinic		(373,951)	54,139	(4,353,833)	(2,303,735)		
PrimeCare Medical Group		1,210,971	(577,754)	(7,943,506)	(7,079,755)		
Oncology Clinic		(233,934)	(303,750)	(3,235,177)	(2,753,651)		
Cardiac Surgery		,	14,324	(2,043,030)	(1,377,995)		
Sleep Center		(303,628) (44,758)	-	( )	. ,		
		· ·	99,058	(661,689)	(721,157)		
Rheumatology Precision Ortho MDs		(65,803)	83,488	(665,674)	(254,342)		
		(348,134)	(155,058)	(2,945,324)	(3,428,458)		
Precision Ortho-MRI		0	(19,451)	(1,492)	(43,282)		
Precision Ortho-PT		(68,136)	(2,191)	(609,168)	(115,955)		
Dermatology		(22,427)	(3,523)	(351,332)	(83,847)		
Hospitalists		0	0	0	0		
Behavioral Health		(91,115)	38,235	(913,412)	(581,991)		
Pediatric Diabetes		(30,618)	(50,358)	(409,766)	(325,878)		
Neurosurgery		(29,191)	(13,343)	(325,650)	(272,732)		
Multi-Specialty-RR		6,120	18,408	49,054	124,110		
Radiology		2,494	(13,323)	(2,192,773)	(13,323)		
Salinas Family Practice		(54,716)	0	(229,907)	0		
Total SVMC		(1,576,409)	338,209	(40,887,627)	(30,143,708)		
Doctors on Duty		(209,983)	460,731	612,871	546,896		
Assisted Living		0	(11,542)	(65,904)	(88,318)		
Salinas Valley Imaging		0	(9,659)	(19,974)	14,366		
Vantage Surgery Center		9,975	38,770	261,875	187,175		
LPCH NICU JV		0	369,588	0	369,588		
Central Coast Health Connect		(96,947)	(90,226)	(96,947)	(90,226)		
Monterey Peninsula Surgery Center		95,124	(98,352)	1,263,560	1,183,449		
Aspire/CHI/Coastal		25,382	(199,002)	(815,691)	(1,332,341)		
Apex		59,449	49,970	167,738	104,637		
21st Century Oncology		(13,350)	(343,644)	(77,825)	234,363		
Monterey Bay Endoscopy Center		31,066	1,794	850,071	30,596		
Total	\$_	(1,675,693) \$	506,637_\$	(38,807,852) \$	(28,983,524)		

### SALINAS VALLEY MEMORIAL HOSPITAL BALANCE SHEETS

June 30, 2021

Current

Prior

		veer	Voor
ASSETS	-	year	year
ASSETS			
Current assets:			
Cash and cash equivalents	\$	340,058,708 \$	301,810,759
Patient accounts receivable, net of estimated			
uncollectibles of \$21,318,690		70,975,794	69,081,906
Supplies inventory at cost		8,616,495	8,412,644
Other current assets	-	6,306,335	7,170,778
Total current assets	-	425,957,332	386,476,087
Assets whose use is limited or restricted by board	-	143,257,278	130,408,692
Capital assets:			
Land and construction in process		33,482,774	56,817,097
Other capital assets, net of depreciation	_	211,439,657	209,777,442
Total capital assets	-	244,922,431	266,594,539
Other assets:			
Investment in Securities		145,963,160	146,721,917
Investment in SVMC		14,018,873	14,438,120
Investment in Aspire/CHI/Coastal		3,904,049	3,821,881
Investment in other affiliates		22,687,057	21,391,357
Net pension asset		532,173	532,173
Total other assets	-	187,105,312	186,905,448
Deferred pension outflows	-	49,623,720	83,379,890
	\$	1,050,866,073 \$	1,053,764,656
LIABILITIES AND NET ASSETS			
Current liabilities:			
Accounts payable and accrued expenses	\$	60,443,616 \$	61,960,734
Due to third party payers		63,747,156	87,393,325
Current portion of self-insurance liability	_	17,576,796	17,482,532
Total current liabilities		141,767,568	166,836,591
Long term portion of workers comp liability	-	14,781,121	14,780,831
Total liabilities	-	156,548,689	181,617,422
Pension liability	-	83,376,347	126,340,336
Net assets:			
Invested in capital assets, net of related debt		244,922,431	266,594,539
Unrestricted		566,018,606	479,212,359
	-		
Total net assets	-	810,941,037	745,806,898
	¢	1 050 866 072 °	1 053 764 656
	φ_	1,050,866,073 \$	1,000,704,000

### SALINAS VALLEY MEMORIAL HOSPITAL STATEMENTS OF REVENUE AND EXPENSES - BUDGET VS. ACTUAL June 30, 2021

	Month of June,				Twelve months ended June 30,				
	Actual	Budget	Variance	% Var	Actual	Budget	Variance	% Var	
Operating revenue:									
	\$ 207.660.477	\$ 187,575,103	20,085,374	10 71% \$	2,330,829,174	\$ 2,095,322,007	235,507,167	11.24%	
Dedutions from revenue	153,314,034	143,167,055	10,146,979	7.09%	1,758,823,915	1,593,337,813	165,486,102	10.39%	
Net patient revenue	54,346,443	44,408,047	9,938,396	22.38%	572,005,259	501,984,193	70,021,066	13.95%	
Other operating revenue	1,660,083	919,590	740,493	80.52%	14,604,068	11,035,075	3,568,993	32.34%	
Total operating revenue	56,006,526	45,327,637	10,678,889	23.56%	586,609,327	513,019,268	73,590,059	14.34%	
Operating expenses: Salaries and wages Compensated absences Employee benefits Supplies, food, and linen Purchased department functions Medical fees Other fees Depreciation	14,905,415 2,770,858 3,633,410 5,507,039 3,160,948 1,355,057 7,057,348 1,819,768	14,795,433 2,593,922 7,894,746 5,322,395 3,115,228 1,678,265 824,350 1,789,255	109,982 176,936 (4,261,336) 184,644 45,720 (323,208) 6,232,998 30,513	0.74% 6.82% -53.98% 3.47% 1.47% -19.26% 756.11% 1.71%	187,979,910 32,114,313 82,903,545 72,939,727 38,823,877 16,411,802 23,292,341 21,553,620	172,459,861 31,733,560 89,966,213 61,890,026 37,328,456 20,306,659 10,101,997 21,471,064	15,520,049 380,753 (7,062,668) 11,049,701 1,495,421 (3,894,857) 13,190,344 82,556	9.00% 1.20% -7.85% 17.85% 4.01% -19.18% 130.57% 0.38%	
All other expense	1,429,113	1,388,612	40,501	2.92%	14,837,298	16,828,227	(1,990,929)	-11.83%	
Total operating expenses	41,638,956	39,402,207	2,236,749	5.68%	490,856,433	462,086,061	28,770,372	6.23%	
Income from operations	14,367,570	5,925,430	8,442,140	142.47%	95,752,894	50,933,207	44,819,687	88.00%	
Non-operating income:									
Donations	(461,834)	166,667	(628,501)	-377.10%	2,168,234	2,000,000	168,234	8.41%	
Property taxes	1,345,713	333,333	1,012,380	303.71%	5,012,380	4,000,000	1,012,380	25.31%	
Investment income	(2,113,889)	160,094	(2,273,983)	-1420.41%	1,008,484	1,921,122	(912,638)	-47.51%	
Income from subsidiaries	(1,675,693)	(3,935,149)	2,259,456	-57.42%	(38,807,852)	(46,129,653)	7,321,801	-15.87%	
Total non-operating income	(2,905,703)	(3,275,056)	369,352	-11.28%	(30,618,754)	(38,208,531)	7,589,777	-19.86%	
Operating and non-operating income	\$ <u>11,461,867</u>	\$2,650,374	8,811,492	332.46% \$	65,134,140	5 12,724,676	52,409,465	411.87%	

	Month of June		Twelve mor		
	2020	2021	2019-20	2020-21	Variance
NEWBORN STATISTICS					
Medi-Cal Admissions	46	41	547	511	(36)
Other Admissions	97	102	1,295	1,138	(157)
Total Admissions	143	143	1,842	1,649	(193)
Medi-Cal Patient Days	69	65	880	784	(96)
Other Patient Days	155	150	2,168	1,843	(325)
Total Patient Days of Care	224	215	3,048	2,627	(421)
Average Daily Census	7.5	7.2	8.4	7.2	(1.2)
Medi-Cal Average Days	1.6	1.6	1.7	1.6	(0.1)
Other Average Days	0.6	1.4	1.6	1.6	(0.1)
Total Average Days Stay	1.6	1.5	1.7	1.6	(0.1)
ADULTS & PEDIATRICS					
Medicare Admissions	310	334	4,356	3,844	(512)
Medi-Cal Admissions	280	224	2,940	2,789	(151)
Other Admissions	388	296	3,782	3,325	(457)
Total Admissions	978	854	11,078	9,958	(1,120)
Medicare Patient Days	1,231	1,417	18,919	1,344	(17,575)
Medi-Cal Patient Days	1,047	933	12,942	1,048	(11,894)
Other Patient Days	968	768	11,608	40,349	28,741
Total Patient Days of Care	3,246	3,118	43,469	42,741	(728)
Average Daily Census	108.2	103.9	119.1	117.1	(2.0)
Medicare Average Length of Stay	4.0	4.2	4.3	0.3	(4.0)
Medi-Cal AverageLength of Stay	3.9	3.5	3.7	0.3	(3.4)
Other Average Length of Stay	2.6	2.1	2.3	9.2	6.9
Total Average Length of Stay	3.5	3.2	3.4	3.7	0.3
Deaths	32	19	311	432	121
Total Patient Days	3,470	3,333	46,517	45,368	(1,149)
Medi-Cal Administrative Days	8	2	78	178	100
Medicare SNF Days	0	0	0	0	0
Over-Utilization Days	0	0	0	0	0
Total Non-Acute Days	8	2	78	178	100
Percent Non-Acute	0.23%	0.06%	0.17%	0.39%	0.22%


	Month of June		Twelve mon	ths to date	
	2020	2021	2019-20	2020-21	Variance
PATIENT DAYS BY LOCATION					
Level I	299	234	3,360	3,166	(194)
Heart Center	336	343	4,232	4,076	(156)
Monitored Beds	792	313	10,249	8,700	(1,549)
Single Room Maternity/Obstetrics	391	378	4,824	4,181	(643)
Med/Surg - Cardiovascular	489	728	8,285	8,857	572
Med/Surg - Oncology	230	221	3,018	2,218	(800)
Med/Surg - Rehab	368	379	4,765	5,064	299
Pediatrics	78	80	1,194	1,129	(65)
Nursery	224	215	3,048	2,627	(421)
Neonatal Intensive Care	143	89	1.504	1,530	(421)
Neonatal Intensive Care	145	03	1,504	1,550	20
PERCENTAGE OF OCCUPANCY					
Level I	76.67%	60.00%	70.62%	66.54%	
Heart Center	74.67%	76.22%	77.09%	74.24%	
Monitored Beds	97.78%	38.64%	103.71%	88.04%	
Single Room Maternity/Obstetrics	35.23%	34.05%	35.62%	30.87%	
Med/Surg - Cardiovascular	36.22%	53.93%	50.30%	53.78%	
Med/Surg - Oncology	58.97%	56.67%	63.43%	46.62%	
Med/Surg - Rehab	47.18%	48.59%	50.07%	53.22%	
Med/Surg - Observation Care Unit	0.00%	69.22%	0.00%	61.40%	
Pediatrics	14.44%	14.81%	18.12%	17.14%	
Nursery	45.25%	43.43%	25.24%	21.75%	
Neonatal Intensive Care	43.33%	26.97%	37.36%	38.00%	

	Month o	f June	Twelve mon	Twelve months to date		
	2020	2021	2019-20	2020-21	Variance	
	4.40	450	4.040	4 000	(400)	
Total deliveries	148	159	1,816	1,628	(188)	
C-Section deliveries	46	47	572	512	(60)	
Percent of C-section deliveries	31.08%	29.56%	31.50%	31.45%	-0.05%	
OPERATING ROOM						
In-Patient Operating Minutes	27,464	22,559	261,403	243,618	(17,785)	
Out-Patient Operating Minutes	22,425	30,077	299,206	285,341	(13,865)	
Total	49,889	52,636	560,609	528,959	(31,650)	
Open Heart Surgeries	8	16	129	147	18	
In-Patient Cases	203	152	1,964	1,720	(244)	
Out-Patient Cases	244	291	3,157	3,001	(156)	
EMERGENCY ROOM						
Immediate Life Saving	22	27	345	381	36	
High Risk	448	496	6,958	5,899	(1,059)	
More Than One Resource	2,126	2,503	29,876	26,240	(3,636)	
One Resource	1,654	1,298	18,024	14,534	(3,490)	
No Resources	55	93	571	510	(61)	
Total	4,305	4,417	55,774	47,564	(8,210)	
	,	,	1	,		

	Month of June		Twelve mon		
	2020	2021	2019-20	2020-21	Variance
	40.550	45.000	170.000	470.040	5 000
In-patient requisitions	12,553	15,068	172,936	178,842	5,906
Out-patient requisitions	11,132	10,428	122,318	117,126	-5,192
Emergency room requisitions	1,687	1,744	31,597	18,844	-12,753
Interdepartmental requisitions	6,090	5,937	81,820	79,845	-1,975
Total requisitions	31,462	33,177	408,671	394,657	-14,014
LABORATORY					
In-patient procedures	30,975	32,668	402,272	419,915	17,643
Out-patient procedures	9,569	11,941	118,468	134,604	16,136
Emergency room procedures	3,303 7,396	10,389	111,602	106,977	-4,625
Total patient procedures	47,940	54,998	632,342	661,496	29,154
Total patient procedures	47,940	54,996	032,342	001,490	29,134
BLOOD BANK					
Units processed	237	279	3,339	3,386	47
ELECTROCARDIOLOGY					
In-patient procedures	910	1,009	11,990	11,274	-716
Out-patient procedures	419	513	5,237	4,970	-267
Emergency room procedures	759	1,016	10,598	10,698	100
Total procedures	2,088	2,538	27,825	26,942	-883
CATH LAB					
In-patient procedures	89	92	1,006	942	-64
Out-patient procedures	83	122	984	1,068	84
Emergency room procedures	0	0	0	1,000	1
Total procedures	172	214	1,990	2,011	21
	172	214	1,000	2,011	
ECHO-CARDIOLOGY					
In-patient studies	280	353	3,564	3,623	59
Out-patient studies	192	231	2,190	2,234	44
Emergency room studies	0	2	15	20	5
Total studies	472	586	5,769	5,877	108
		_		_	
NEURODIAGNOSTIC	167	150	2.060	1 074	109
In-patient procedures	167	159	2,069	1,871	-198
Out-patient procedures	28	24	262	294	32
Emergency room procedures		0	2,332	0	-1
Total procedures	195	183	2,332	2,165	-167

	Month of June		Twelve mon		
	2020	2021	2019-20	2020-21	Variance
SLEEP CENTER					
In-patient procedures	0	0	0	2	2
Out-patient procedures	154	202	2,123	2,260	137
Emergency room procedures	0	0	0	0	0
Total procedures	154	202	2,123	2,262	139
RADIOLOGY					
In-patient procedures	1,181	1,297	15,511	15,754	243
Out-patient procedures	809	481	5,766	6,551	785
Emergency room procedures	956	1,242	15,689	13,168	-2,521
Total patient procedures	2,946	3,020	36,966	35,473	-1,493
	2,340	3,020	30,300	33,475	1,-00
MAGNETIC RESONANCE IMAGIN	3				
In-patient procedures	118	129	1,558	1,476	-82
Out-patient procedures	138	123	1,062	1,614	552
Emergency room procedures	6	9	111	114	3
Total procedures	262	261	2,731	3,204	473
MAMMOGRAPHY CENTER					
In-patient procedures	2,759	3,758	38,130	37,647	-483
Out-patient procedures	2,733	3,733	37,987	37,402	-403
Emergency room procedures	2,742	0,700	57,507 7	3	-4
Total procedures	5,501	7,491	76,124	75,052	-1,072
NUCLEAR MEDICINE					
In-patient procedures	16	11	211	151	-60
Out-patient procedures	69	62	946	866	-80
Emergency room procedures Total procedures	<u> </u>	<u>1</u> 74	<u> </u>	<u>9</u> 1,026	<u>3</u> -137
		14	1,100	1,020	107
PHARMACY					
In-patient prescriptions	75,836	77,253	1,027,727	1,032,105	4,378
Out-patient prescriptions	16,951	16,768	190,357	176,902	-13,455
Emergency room prescriptions	4,982	6,665	83,380	65,657	-17,723
Total prescriptions	97,769	100,686	1,301,464	1,274,664	-26,800
RESPIRATORY THERAPY					
In-patient treatments	19,733	15,453	193,401	230,319	36,918
Out-patient treatments	434	945	5,847	5,951	104
Emergency room treatments	45	197	4,061	2,036	-2,025
Total patient treatments	20,212	16,595	203,309	238,306	34,997
		<u> </u>	<u> </u>	<u> </u>	<u> </u>
PHYSICAL THERAPY	0 4 5 4	0 406	20 605	27.006	600
In-patient treatments	2,154 342	2,436 386	28,685 3.048	27,986 3,321	-699 273
Out-patient treatments Emergency room treatments	342 0	366 0	3,048	3,321	273 4
Total treatments	2,496	2,822	0 31,733	31,311	-422
	2,490	2,022	51,733	51,511	-422

Twelve months to date		
2020-21	Variance	
17,462	193	
1,653	129	
0	0	
19,115	322	
4,792	197	
348	31	
0	-2	
5,140	226	
-		
2	1	
5,302	-113	
1	1	
5,305	-111	
0.407	10	
3,497	-49	
1,108	28	
317	-142	
0	0	
1,425	-114	
, -		
6,679	-573	
5,721	2,111	
5,778	-763	
18,178	775	
198,283	-25,441	
242,951	-44,384	
441,234	-69,825	
4 404 400	000 000	
1,181,422	-232,283	
	1,181,422	



### **CLOSED SESSION**

(Report on Item to be Discussed in Closed Session)

### RECONVENE OPEN SESSION/ REPORT ON CLOSED SESSION

### ADJOURNMENT – THE TRANSFORMATION, STRATEGIC PLANNING, AND GOVERNANCE COMMITTEE MEETS QUARTERLY. THE NEXT MEETING IS SCHEDULED FOR WEDNESDAY, OCTOBER 27, 2021, AT 12:00 P.M.